

Financial Report

September 2024 Updates

Finance Director, Gabe Buldra

The James Vincent Group



No Submission



COMMUNITY RISK REDUCTION -FIRE MARSHAL DORI BOOTH

No submission

FIRE MARSHAL SAFETY MESSAGE



FIGEP - DIVISION CHIEF BUZZ LECHOWSKI



FLEET

IT/TELECOM

GIS

EMS

PEER SUPPORT













TRAINING AND DEVELOPMENT/ WELLNESS DIVISION REPORT OCTOBER 15TH, 2024







TRAINING AND DEVELOPMENT

- 12-Month PFF Evaluations x 7
- Battalion Chief PTB Completed 7 Issued
- Leadership Academy x 10 (35 hours)
- 1/4 Blue card Training 3rd Quarter Complete
- 3-Week Orientation Starts 10/15/24 x 5

TRAINING PLANNED

- Aircraft Familiarization Scheduled in Nov.
- Annual Driver's Training Scheduled in Nov.
- Battalion Live Fire Scheduled in Dec.
- OSHA / ISO Mandated Training Nearing
 Completion


WELLNESS

- 2 New Committee Members Onboarded
- 1/4 Newsletters Continue
- Gym Modifications Complete at Stations
 1 / 3 / 4





FIRE CHIEF'S REPORT



FIRE CHIEF ED MEZULIS

Call Volume & Response Review

Incident Summary

Year-to-Date Comparision

Station Responses


Response Times

Purchases over \$10K

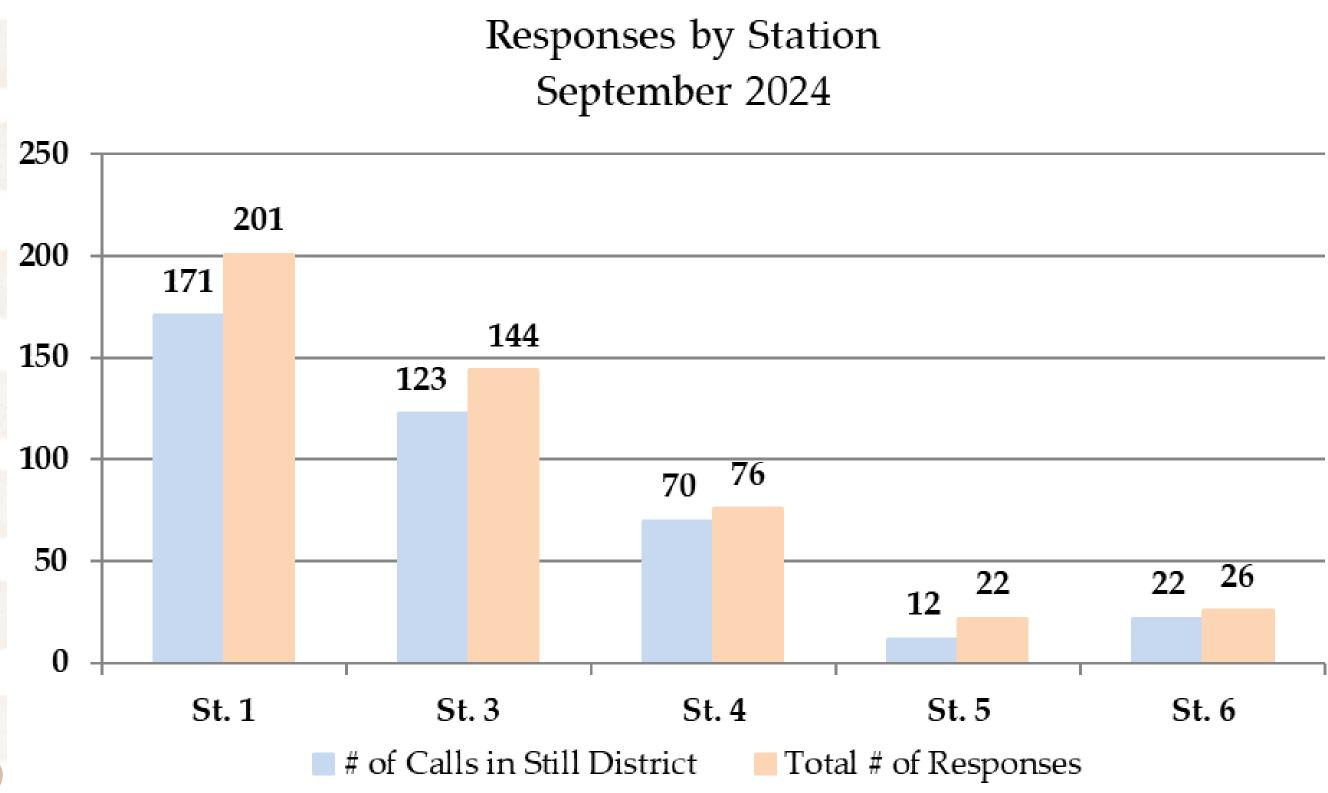
Community Thanks & Appreciation



The Incident Summary provides an overview of the number of calls for each month and the incidents. A Year-To-Date comparison of the prior year is provided to view how SFD's calls are trending from the year prior. 2024 Monthly Incident Summary YTD Totals Jan Feb Jul 2023YTD 2024YTD



This chart shows the total number of calls received in each station's response area compathe total number of calls to which each station's crews responded. Station crews not only respond to their own area, but, when needed, to other areas of the fire district and region.





Emergency Responses

Dispatch Handling Time

Turnout Time

Unit Travel Time

Total Response Time

Median of Dispatch Notified Al...

90th Percentile Dispatch Time 01m:22s

00m:40s 01

01m:39s

Median Turnout Time

90th Percentile Turnout Time 02m:37s

04m:19s

Median Travel Time

90th Percentile Travel Time 11m:25s

Median Total Response Time

06m:46s

90th Percentile Total Response... 12m:16s

Specific Ambulance Times

Ambulance Total EMS Emergent Response Time

Total EMS Ambulance Road Time

Median Total Response Time

06m:35s

90th Percentile Total Response Time 11m:49s

Median Total EMS Ambulance Road Time

01h:20m:32s

90th Percentile Total EMS Ambulance Road Time 02h:14m:47s

2023

Emergency Responses

Dispatch Handling Time

Turnout Time

Unit Travel Time

Total Response Time

Median of Dispatch Notified Al...

00m:43s

90th Percentile Dispatch Time 01m:24s

....

Median Turnout Time

01m:44s

90th Percentile Turnout Time 02m:43s

Median Travel Time

04m:02s

90th Percentile Travel Time 10m:49s

Median Total Response Time

06m:20s

90th Percentile Total Response... 12m:06s

Specific Ambulance Times

Ambulance Total EMS Emergent Response Time

Total EMS Ambulance Road Time

Median Total Response Time

06m:19s

90th Percentile Total Response Time 12m:05s

Median Total EMS Ambulance Road Time

01h:19m:56s

90th Percentile Total EMS Ambulance Road Time 02h:25m:04s

Purchase Orders over \$10K

\$22,843.60 Zebrascapes (Sta 1 Landscaping)

\$11,490.30 First Arriving (Dashboard)

\$17,004.78 SyncroMSP (Remote Monitoring Software)





Community Thanks & Appreciation

These letters were received by Jason Coil as part of the efforts on the Reno Fire.

Shank you, our homes, our loved ones our lives- Mira



